



## WARRANTY INFORMATION

This page contains a summary of the 2 & 5 Year Warranty that is supplied with every Wolf product, followed by details and notes about the warranties.

### TWO & FIVE YEAR Warranty Summary

- Two year TOTAL PRODUCT warranty, parts and labor.
- Limited Parts Only Warranty for the 3rd through 5th year on the following parts only:
  - Electric Heating Elements
  - Electronic Control Boards

### Warranty Details:

The warranty applies only to products installed for normal residential use. The warranty applies only to product installed in the United States or Canada.

### Warranty Notes:

- All warranties begin at the time of the unit's initial installation.
- All Warranty and Service information collected by Wolf Appliance, Inc. is arranged and stored under the unit serial number and/or the customer's name. Please note that Wolf Appliance, Inc. requests that you have the model serial number available whenever contacting the factory or parts distributor.

(See [Figure 1-1](#) for Serial Tag Layout, and [Figure 1-2](#) for Serial Tag Location)



Wolf Appliance Company, LLC		Fitchburg, WI	<div>SIDE OF THE APPLIANCE: 30", MINIMUM VERTICAL DISTANCE BETWEEN THE TOP BROILER GRID TO UNPROTECTED OVERHEAD COMBUSTIBLE SURFACES 36", MINIMUM HORIZONTAL DISTANCE BETWEEN OVERHEAD CABINETS INSTALLED TO EITHER SIDE OF THE APPLIANCE SHALL NOT BE LESS THAN THE NOMINAL WIDTH OF APPLIANCE TO BE USED IN CONJUNCTION WITH A SUITABLE VENT HOOD ONLY. COOKING UTENSILS SHALL NOT BE USED ON AN OPEN TOP BROILER SECTION. MINIMUM HORIZONTAL CLEARANCE FROM ISLAND INSTALLATION COOKTOP TO COMBUSTIBLE SIDE AND BACK WALL IS 12"</div> <div>"ANSI Z21.1 "HOUSEHOLD GAS COOKING APPLIANCES" "CSA IR 58, 1995"</div> <div></div> <div></div>
Gas	INPUT RATING EACH BURNER - BTU/HR		
Man. Press.	Left Rear Burner -	Other Top Burners -	
Griddle -	Charbroiler -	French Top -	
ELECTRICAL RATING: Volts - Amps - Hertz -			
Model # -	Serial # -	BD	
MINIMUM HORIZONTAL CLEARANCE FROM SIDES AND BACK OF APPLIANCE TO ADJACENT COMBUSTIBLE CONSTRUCTION EXTENDING 18" ABOVE THE COOKING SURFACE 12" FROM SIDE WALLS 0" FROM REAR WALL MINIMUM CLEARANCE BETWEEN ADJACENT COMBUSTIBLE MATERIALS BELOW THE COOKING SURFACE AND THE BACK AND SIDE OF THE APPLIANCE: 0". MAXIMUM DEPTH FOR OVERHEAD CABINETS IS 13" MINIMUM VERTICAL DISTANCE BETWEEN THE COOKING SURFACE AND THE BACK AND			

Figure 1-1. Typical Serial Tag Layout

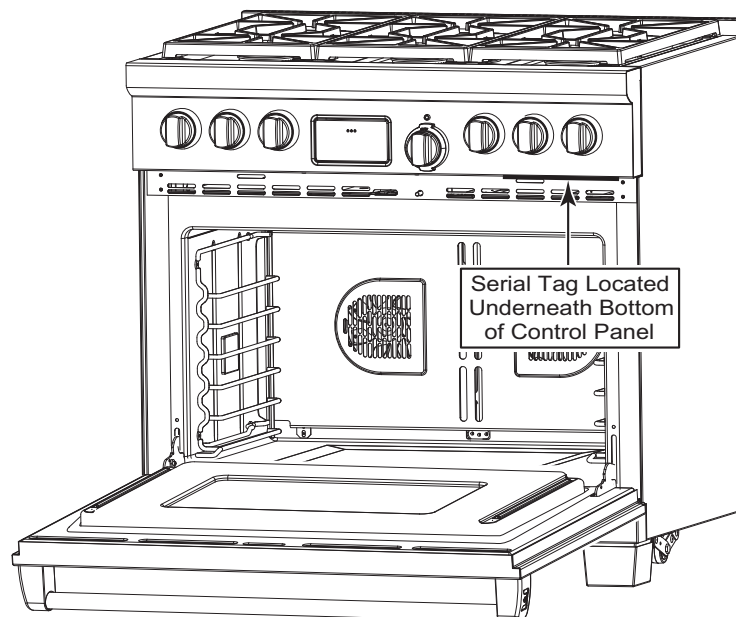


Figure 1-2. Serial Tag Located Under Control Panel